

#### 415 S. Nolen Drive, Southlake, TX 76092





#### **OFFERING SUMMARY**

Lease Rate:	\$9.95 - 11.75 SF/yr (NNN)
Building Size:	22,380 SF
Available SF:	12,000 - 22,380 SF
Lot Size:	2.753 Acres
Year Built:	2006
Zoning:	I-1
Market:	Dallas/Fort Worth Metroplex
Submarket:	Northeast Tarrant County

#### **PROPERTY OVERVIEW**

NNN - Free-standing, Single Tenant Lease Opportunity

Just blocks from Southlake Blvd. and easy access to SH 114 / 121 / 360 and D/FW International Airport.

Industrial Flex Building - Distribution / Light Manufacturing / Warehouse.

This is your new Corporate or Regional location!

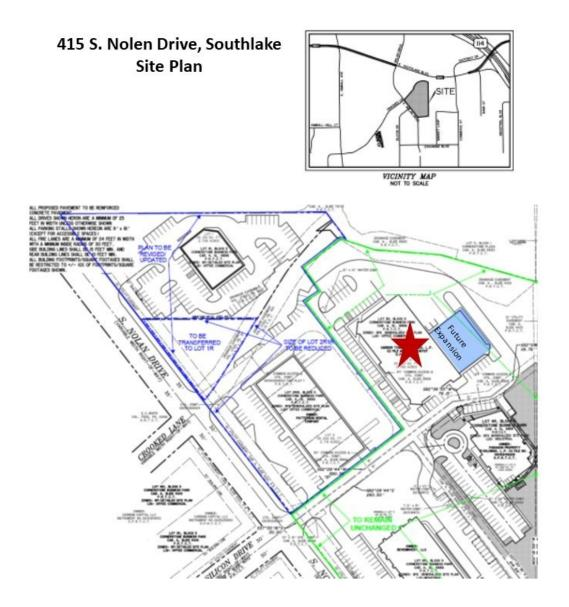
#### **PROPERTY HIGHLIGHTS**

- Move-in ready; 2nd generation
- 3,600+/- sf Corporate Office Space
- 18,780+/- sf Open Warehouse
- Dock high and grade level overhead doors
- · Potential to subdivide and multi-tenant with 2 primary building entrances
- · Future expansion opportunities if desired

415 S. Nolen Drive, Southlake, TX 76092



415 S. Nolen Drive – Building Space Plan 22,380 sf




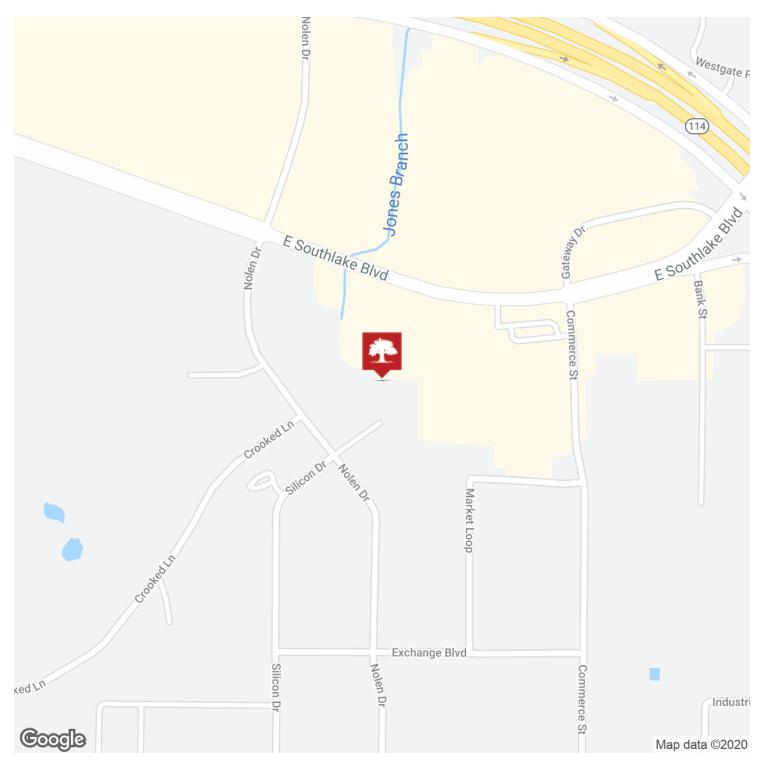




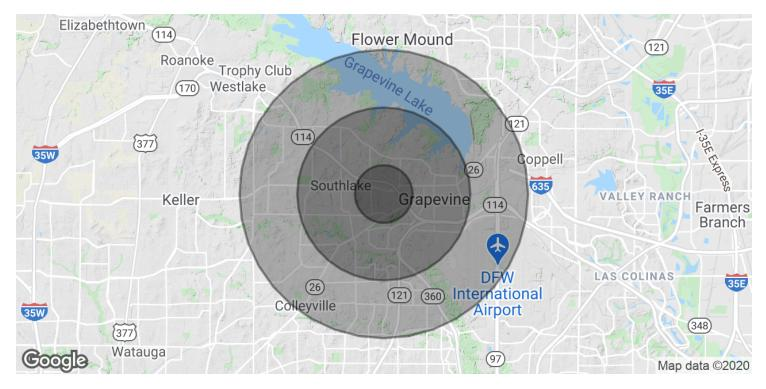


INDUSTRIAL PROPERTY FOR LEASE





### 415 S. Nolen Drive, Southlake, TX 76092



POPULATION	1 MILE	3 MILES	5 MILES
Total Population	5,186	50,094	113,377
Average age	39.8	37.7	38.8
Average age (Male)	38.2	37.6	38.9
Average age (Female)	40.4	37.7	38.3

HOUSEHOLDS & INCOME	1 MILE	3 MILES	5 MILES
Total households	1,940	18,308	40,778
# of persons per HH	2.7	2.7	2.8
Average HH income	\$108,810	\$122,968	\$135,450
Average house value	\$219,519	\$265,688	\$325,479

\* Demographic data derived from 2010 US Census